

State of California Department of Fish and Wildlife Wild Pig Take Report 2022 – 2023



Wildlife Branch
1010 Riverside Parkway
West Sacramento, CA 95605

Executive Summary

Tag return for successful pig hunters is mandatory and provides the data comprising this report. In the 2022-2023 hunting season, tag sales decreased 4.0 percent from the 50,484 tags sold in 2021-2022. Furthermore, 3,563 wild pigs were reported taken, representing a 3.8 percent decrease in the number of successful tags returned from the 2021 season at 3,704. A total of 48,486 wild pig tags were issued making the overall successful tag return 7.3 percent. The top six counties for pig harvest were: Monterey (21.9%), San Luis Obispo (14.5%), Kern (12.5 %), Tehama (5.9%), Mendocino (5.2%) and Santa Clara (4.1%). These six counties accounted for about 64.1 percent of reported take.

Of the reported take, 57.2 percent (2,037) of hunters indicated a male was taken, 42.6 percent (1,518) indicated a female was taken, and 0.2 percent (8) left the sex portion of the tag blank. Dogs were reported being used on 3.8 percent (134) of returned tags. Finally, 89.1 percent (3,176) of all returned tags indicated that they hunted wild pigs on private land.



Photos courtesy of CDFW Deer Program

Introduction

The primary goal of the California Department of Fish and Wildlife's (Department) wild pig management program is to minimize damage to California's native plants and animals, park and recreational activities, and agricultural operations from the foraging habits of wild pigs. To attain this goal, the Department seeks to enhance hunting opportunities as a means of reducing these threats. This program was developed in accordance with the state's policy regarding wildlife resources (Fish and Game Code Section 1801), which states the following goals:

- a) To provide for the beneficial use and enjoyment of wildlife by all citizens of the state;
- b) To perpetuate all species for their intrinsic and ecological values;
- c) To provide for aesthetic, educational, and non-appropriative uses;
- d) To maintain diversified recreational uses of wildlife including sport hunting;
- e) To provide for economic contributions to the citizens of the state through the recognition that wildlife is a renewable resource; and
- f) To alleviate economic losses or public health and safety problems caused by wildlife.

In order for the state to meet these goals, the Legislature has delegated the power to regulate the take and possession of wild pigs, among other wildlife, to the California Fish and Game Commission. The Commission, in consultation with Department staff, reviews the factors which may affect meeting the aforementioned goals.

In 1957, wild pigs became a game species in California. Wild pig hunting was regulated with annual seasons and bag limits. In 1992, wild pig license tags were established to aid in the effective monitoring of wild pig populations. In 2012, the use of the Automated License Data System (ALDS) was implemented to further streamline the tag issuance process and give hunters the option to report take online. Currently, there are no daily bag or possession limits for hunting wild pigs, and the season occurs year-round. Regulations regarding hunting require the reporting of any successful take on a wild pig tag with a request that unsuccessful hunters also report on their tag.

Summary of 2022 – 2023 Wild Pig Hunting Regulations

Wild pig season opened on July 1, 2022 at the start of the license year, and ran continuously until the end of the license year on June 30, 2023. Individuals were able to purchase an unlimited number of tags throughout the season, and the daily bag and possession limits were also unlimited. There were no restrictions on the age or breeding status of animals that were legal for take. The use of dogs for pursuing wild pigs was also permitted. The 2022 – 2023 wild pig season ran its full length with no closures.

Results of 2022 - 2023 Wild Pig Hunting Season

Tag Sales

During the 2022 – 2023 wild pig season, 48,486 tags were sold (Figure 1). This was down 5,437 tags from the previous year, constituting a decrease of 4.0 percent in pig tag sales. This total consisted of 38,990 resident tags (5.1 percent decrease), 1,063 non-resident tags (13.0 percent increase), and 8,433 lifetime license tags (0.0 percent change). Since the 2000 season, tag sales have fluctuated from a peak in 2013 at 61,447 tags and a low in the 2000 license year with 44,671 tags issued.

Total Take and Sex Composition

In total, 3,563 wild pigs were reported taken during the 2022 – 2023 season (Figure 2). Overall reported take was down 141 pigs from the 2021 season. Of the returned tags, 57.2 percent (2,037) reported sex of the animal as male, 42.6 percent (1,518) as female, with the remaining 0.2 percent (8) not reporting the sex of the animal. As is typical, harvest composition generally reflects a nearly 1:1 sex ratio with males taken at a slightly higher proportion.

Figure 1. Wild Pig Tag Sales (July 2000 - June 2023)

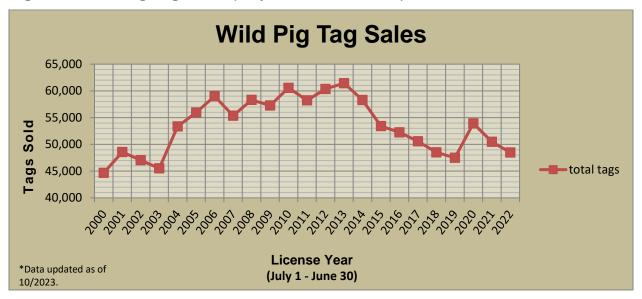
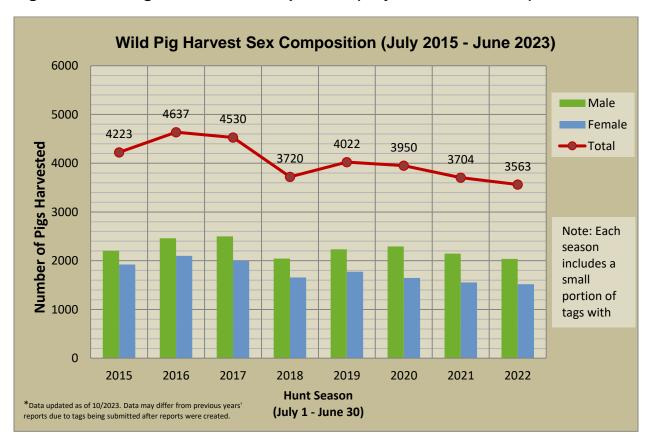


Figure 2. Wild Pig Harvest Sex Composition (July 2015 – June 2023)



Methods of Take

California wild pig hunters are allowed several legal methods of take which are valid at any point during the season including rifle, archery, pistol, shotgun, muzzleloader, and crossbow. Overall 91.1 percent (3,246) reported using a rifle, 5.3 percent (188) reported using archery equipment, 0.8 percent (30) reported using a pistol, 1.8 percent (64) reported using a shotgun, and less than 1 percent reported using a muzzleloader (19), or crossbow (9) (Figure 3). There were 7 (0.2%) successful tags that did not indicate method of take. Additionally, dogs are allowed to be used to assist in taking pigs. A total of 3.8 percent (134) reported using dogs to aid in taking their pig (Figure 4).

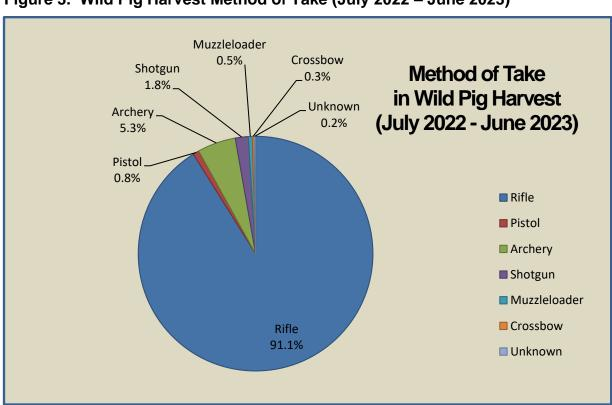


Figure 3. Wild Pig Harvest Method of Take (July 2022 – June 2023)

Use of Dogs in Successful Wild Pig Harvest (July 2022 - June 2023)

Used Dogs No Dogs Unknown

1.4%

94.8%

Figure 4. Use of Dogs in Successful Wild Pig Harvest (July 2022 – June 2023)

Location of Take

Pigs were reported to be harvested in 48 of California's 58 counties in the 2022 – 2023 license year (Table 1). Six counties accounted for approximately 64.1 percent of all take reported during the 2022 – 2023 season. These six counties were: Monterey (21.9%), San Luis Obispo (14.5%), Kern (12.5%), Tehama (5.9%), Mendocino (5.2%) Santa Clara (4.1%).

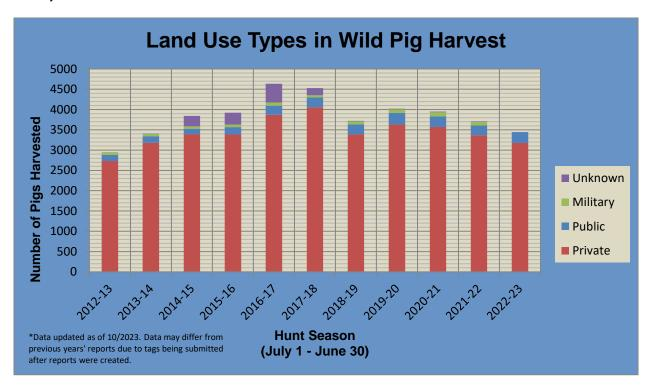
Across the entire state, 89.1 percent (3,176) of wild pigs were reported being taken on private land (Figure 5), while only 7.5 percent (269) were reported being taking on public land. An additional 3.1 percent (111) were harvested on military land, leaving 0.2 percent (7) unreported.

Table 1. Reported Wild Pig Take by County (July 2022 – June 2023)

County	Pigs Harvested
Alameda	69
Alpine	1
Amador	1
Butte	2
Calaveras	1
Colusa	117
Contra Costa	14
Fresno	104
Glen	48
Humboldt	84
Imperial	1
Inyo	2
Kern	446
Kings	7
Lake	38
Los Angeles	2
Madera	36
Mariposa	17
Mendocino	184
Merced	61
Monterey	780
Napa	83
Nevada	19
Orange	1
Placer	2

County	Pigs Harvested
Riverside	6
Sacramento	2
San Benito	128
San Bernardino	1
San Joaquin	5
San Luis Obispo	517
San Mateo	2
Santa Barbara	60
Santa Clara	147
Santa Cruz	5
Shasta	40
Siskiyou	3
Solano	27
Sonoma	84
Stanislaus	24
Sutter	27
Tehama	209
Trinity	34
Tulare	51
Tuolumne	5
Ventura	8
Yolo	37
Yuba	9
Unknown	12
Total	3563

Figure 5. Reported Wild Pig Harvest on Land Ownership Types (July 2015 – June 2023)



Timing of Take

Wild pig season is continuous, year-round. Because wild pigs are not migratory and do not hibernate, they are often consistently available for hunting, although localized events such as extreme hunting pressures, weather conditions, and variation in land use throughout the year can affect pig behavior, occurrence, and harvest. Pig harvest was highest during the spring and fall months, April – June, and September - November.

The month with the lowest reported wild pig harvest for the 2022 - 2023 hunting season stood at 226 for the month of December. A kill date was not specified for five (5) harvested pigs (Figure 6).

Wild Pig Take by Month (July 2022- June 2023) 400 350 363 359 339 330 **Number of Pigs Harvested** 300 315 312 290 278 250 262 256 228 226 200 150 100 50 5 0 Oct. Dec. July Nov. Jan. March April Unk. Aug. Sept. Feb. May June

Figure 6. 2022-2023 Reported Wild Pig Take by Month

Discussion

Wild pigs occur throughout a large portion of California and can be extremely destructive to property, especially while engaged in their rooting foraging behavior. The Department will continue to monitor wild pig take annually and adjust take regulations as necessary in order to meet the goals laid out by Fish and Game Code Section 1801.

